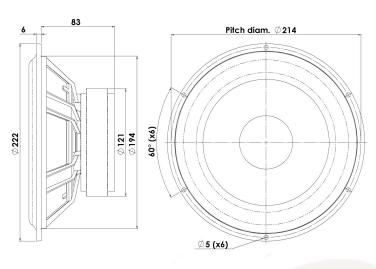


CLASSIC

WOOFER

21W/8555-10

The 21W/8555-10 is a mechanically upgraded version of 21W/8555-00, its major change is the a alu chassis, that maintain same shape, dimensions and visual appearance. The patented Symmetric Drive (SD-1) concept with copper in the magnet system and carbonfiber paper cone and low loss linear suspension continues to be the key features that make the 21W/8555-10 one of the best 8'' woofers available.





KEY FEATURES:

T-S Parameters

- Patented Symmetrical Drive Motor Design SD-1
- Low-Loss linear suspension
- · Low Damping SBR Rubber Surround
- · Die Cast Alu. Chassis
- · Air Dried Paper/Carbon Fibre Cone
- 42mm Voice Coil

Resonance frequency [fs]	20 Hz
Mechanical Q factor [Qms]	4.50
Electrical Q factor [Qes]	0.33
Total Q factor [Qts]	0.31
Force factor [BI]	8.2 Tm
Mechanical resistance [Rms]	0.89 kg/s
Moving mass [Mms]	32 g
Compliance [Cms]	1.98 mm/N
Effective diaph. diameter [D]	167 mm
Effective piston area [Sd]	220 cm ²
Equivalent volume [Vas]	134 l
Sensitivity (2.83V/1m)	87 dB
Ratio BI/√Re	3.50 N/√W
Ratio fs/Qts	65 Hz

Notes:

IEC specs. refer to IEC 60268-5 third edition. All Scan-Speak products are RoHS compliant. Data are subject to change without notice. Datasheet updated: January 22, 2016.

Electrical Data	
Nominal impedance [Zn]	8 Ω
Minimum impedance [Zmin]	6.4 Ω
Maximum impedance [Zo]	80.5 Ω
DC resistance [Re]	5.5 Ω
Voice coil inductance [Le]	0.4 mH
Power Handling	
100h RMS noise test (IEC 17.1)	100 W
Long torm may newer (IEC 17.2)	460 111
Long-term max power (IEC 17.3)	160 W
Long-term max power (IEC 17.3)	160 W
Voice Coil & Magnet Data	160 W
	160 W 42 mm
Voice Coil & Magnet Data	

Voice con & Magnet Data	
Voice coil diameter	42 mm
Voice coil height	19 mm
Voice coil layers	2
Height of gap	6 mm
Linear excursion	± 6.5 mm
Max mech. excursion	± 12 mm
Unit weight	2.2 kg

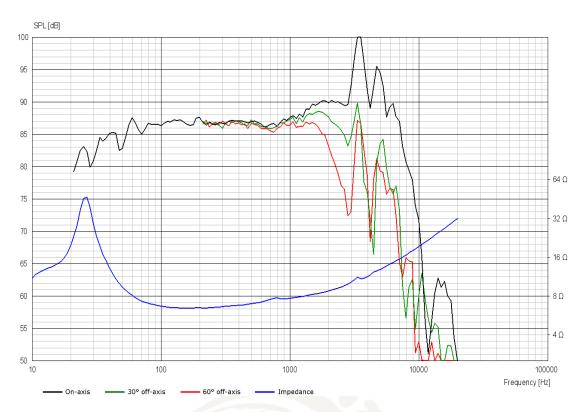




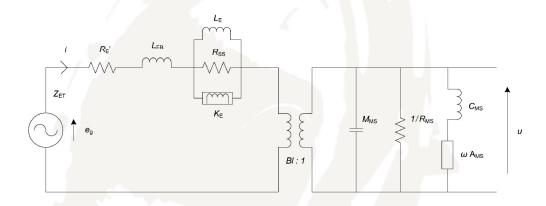
CLASSIC

WOOFER

21W/8555-10



Advanced Parameters (Preliminary)



Electrical data	
Resistance [Re']	5.58 Ω
Free inductance [Leb]	0.158 mH
Bound inductance [Le]	2.04 mH
Semi-inductance [Ke]	0.033 SH
Shunt resistance [Rss]	101 Ω

ricciiailicai Data	
Force Factor [BI]	7.81 Tm
Moving mass [Mms]	33.9 g
Compliance [Cms]	1.22 mm/N
Mechanical resistance [Rms]	0.70 kg/s
Admittance [Ams]	0.09 mm/N

